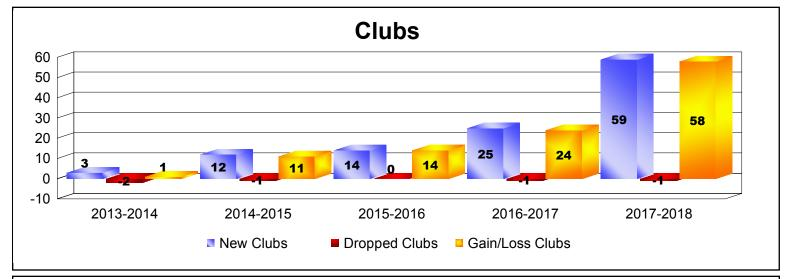
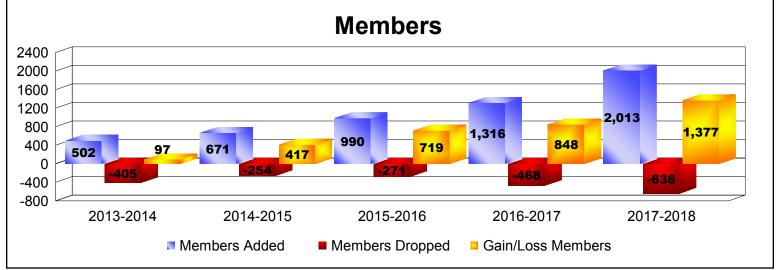
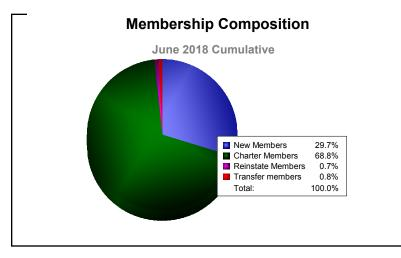
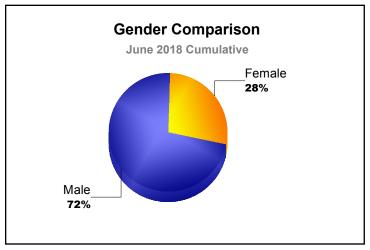
District 325A1 As of June 2018 Cumulative

Year	New Clubs	Dropped Clubs	Gain/ Loss Clubs	New Members	Charter Members	Reinstate Members	Transfer Members	Total Member Added	Total Members Dropped	Gain/ Loss Members
2013-2014	3	-2	1	312	117	72	1	502	-405	97
2014-2015	12	-1	11	368	291	10	2	671	-254	417
2015-2016	14	0	14	600	381	7	2	990	-271	719
2016-2017	25	-1	24	633	675	5	3	1316	-468	848
2017-2018	59	-1	58	597	1385	14	17	2013	-636	1377
Average	23	-1	22	502	570	22	5	1098	-407	692









MBR0065 Page 1 of 1 8/27/2018 9:24:58AM